Parallèles

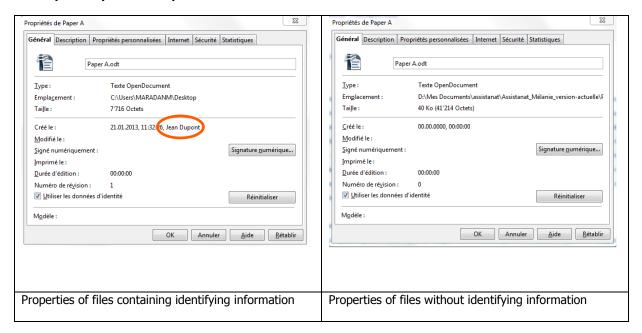
Instructions for anonymous files

General Information

Text editors automatically record certain identifying information (sometimes called "identity properties", or "metadata") such as the author's name, creation date, file name, etc. To ensure that anonymity is maintained, the name of the person who has edited the file and other identifiers must be removed. Identifying data may be stocked in different ways and this will depend on the file type and the program used. The following instructions indicate ways to remove identifying information from files created with OpenOffice Writer (extension .odt), or Microsoft Office 2010 and Microsoft Office 2007 (extension .doc ou .docx).

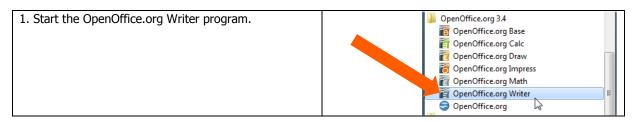
OpenOffice.org Writer 3.4 (OpenDocument .odt) Document

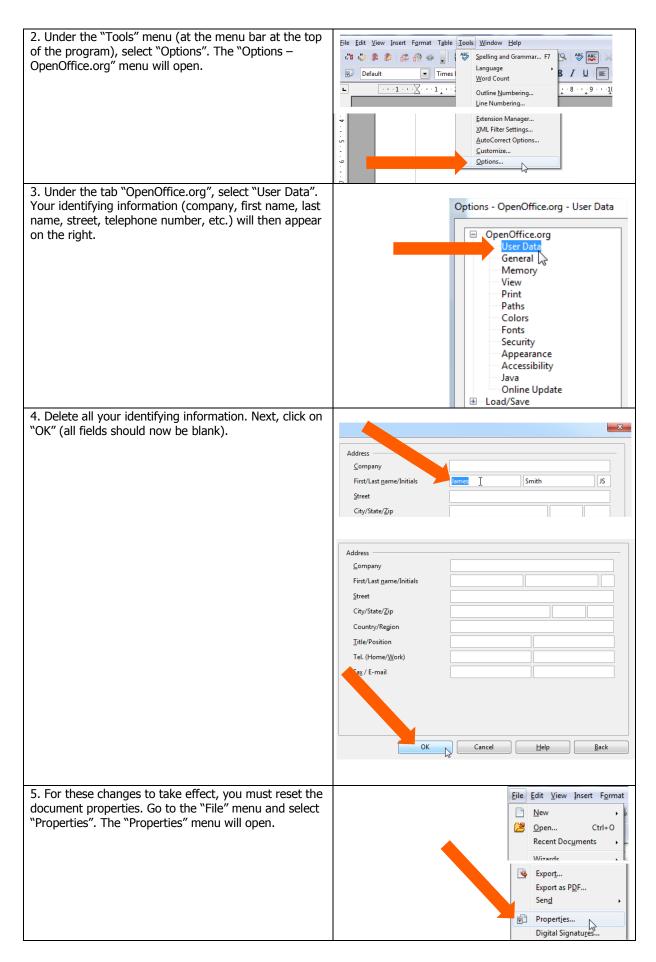
Example: Properties of OpenOffice

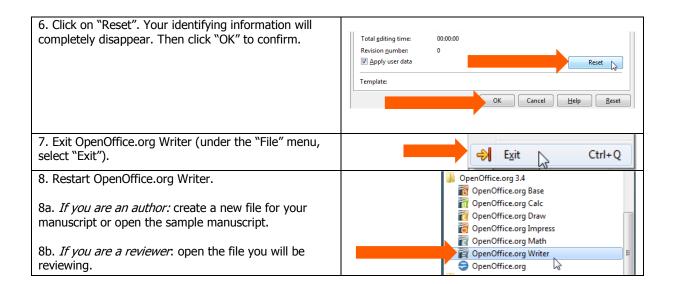


How to make sure that your file does not contain identifying information:

Before you create or change a document, you must delete your "identifying information". To do so, start by closing any OpenOffice.org programs that are open (Writer, Calc, Draw, Base, etc.).








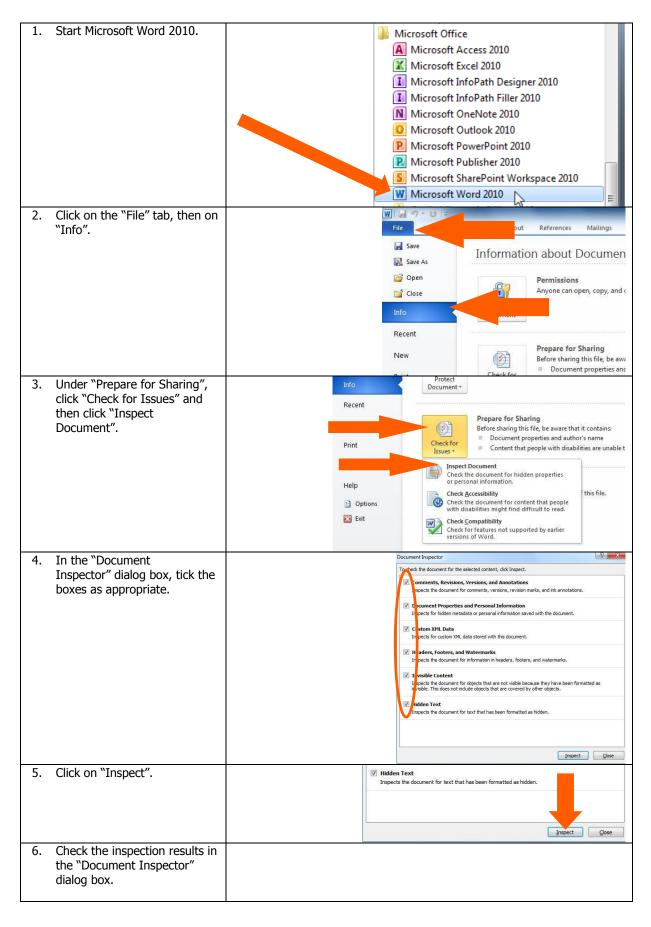
Document dans Microsoft Word 2010 (.doc ou .docx)

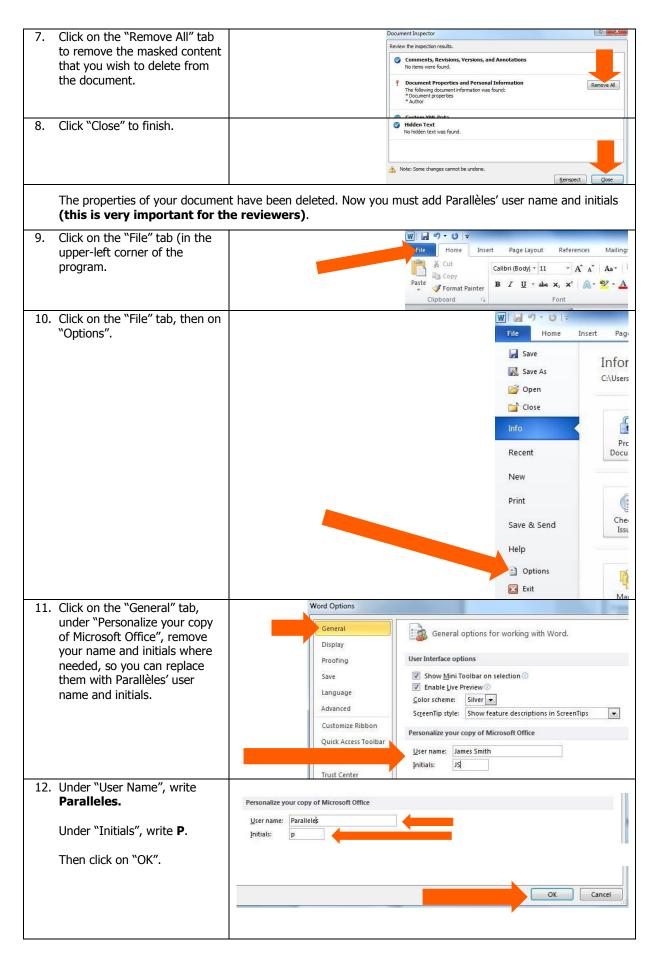
Example: properties of a Microsoft Word 2010 document

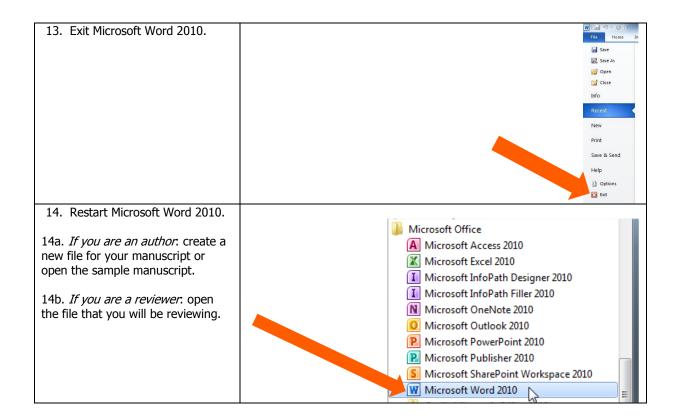


How to make sure that your file does not contain identifying information:

Before you create or change a document, you must personalize your copy of Microsoft Office. First of all, close any Microsoft Office programs that may be open (Word, Excel, etc.).

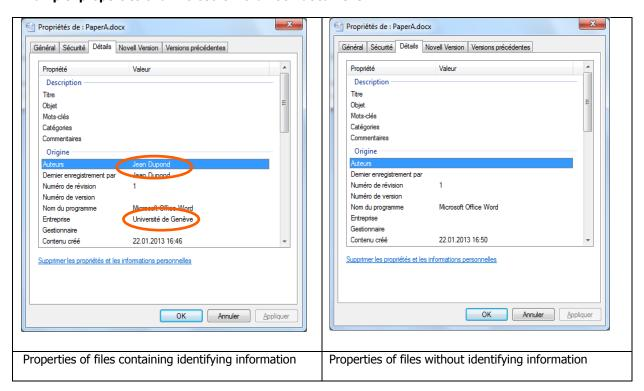






Microsoft Word 2007 (.doc ou .docx) Document

Example: properties of a Microsoft Word 2007 document



How to make sure that your file does not contain identifying information:

Before you create or change a document, you must personalize your copy of Microsoft Office. To do so, start off by closing any Microsoft Office programs that may be open (Word, Excel, etc.).

